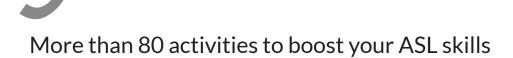
Level 2B

Refining your ASL Skills WORKBOOK





Copyright © 2023 Sign Language 101, LLC

All rights reserved. No portion of this book may be reproduced in any form without written permission from the publisher or author, except as permitted by U.S. copyright law.

First Edition September 2023

Published by Sign Language 101, LLC PO Box 40778 Austin, TX 78707 www.signlanguage101.com

INSIDE THIS WORKBOOK

LESSON 8

CLASSIFIERS

Classifiers (Part 1)	27
Classifiers (Part 2)	29
Classifiers (Part 3)	31
Classifiers (Part 4)	33
Classifiers (Part 5)	35
Numbers	37
Receptive Practice	39
Fingerspelling	40

LESSON 6

ADJECTIVES

Adjectives (Part 1)
Adjectives (Part 2)
Adjectives (Part 3)
Numbers
Receptive Practice
Fingerspelling

LESSON

VERBS

Verbs Part 17	43
Verbs (Part 2)	45
Numbers	47
Receptive Practice	49
Fingerspelling	50

LESSON 7

PRONOUNS

Pronouns (Part 1)

•	
Pronouns (Part 2)	16
Pronouns (Part 3)	18
Pronouns (Part 4)	20
Numbers	21
Receptive Practice	23
Fingerspelling	24

LESSON 10

14


DESCRIBING A ROOM

Describing a Room Vocabulary (Part 1)	53
Describing a Room Vocabulary (Part 2)	55
Describing a Room Vocabulary (Part 3)	57
Numbers	59
Receptive Practice	61
Fingerspelling	64



LESSON 6

Adjectives



THIS LESSON INCLUDES:

- Adjectives vocabulary
- Number lesson
- Receptive practice
- Fingerspelling practice

It's time to practice vocabulary about describing things and people!

- 1. Watch the video and practice the words listed below.
- 2. Find opportunities in your day to practice these words and phrases. Set aside time to practice each day.
- 3. Once you've mastered this vocabulary list, record yourself practicing the words on the next page. Go back and watch the video and see if you can understand the vorae you've signed. Write these down and check your answers!

small	big	little
long	she t	soft
hard	old	young
dark	light	easy
difficult	wrong	right
cold	hot	

DIRECTIONS:

Record yourself (or have someone record you) signing the following words. Watch the recording again and write down the sequences on a separate piece of paper.

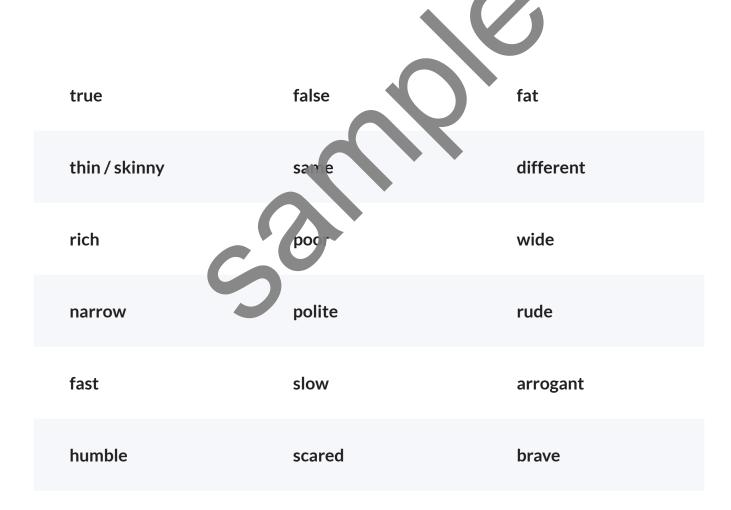
Were you able to produce and understand all of the words? If so, pat yourself on the back! If not, there's lots of time to continue to practice!



small

It's time to practice vocabulary about describing things and people!

- 1. Watch the video and practice the words listed below.
- 2. Find opportunities in your day to practice these words and phrases. Set aside time to practice each day.
- 3. Once you've mastered this vocabulary list, record yourself practicing the words on the next page. Go back and watch the video and see if you can understand the words you've signed. Write these down and check your answers!



DIRECTIONS:

Record yourself (or have someone record you) signing the following words. Watch the recording again and write down the sequences on a separate piece of paper.

Were you able to produce and understand all of the words? If so, pat yourself on the back! If not, there's lots of time to continue to practice!

RACTICE ROUND 3 PRACTICE ROUND PRACTICE ROUND 1 polite arrogant thin / skinny different narrow scared rude slow false humble poor brave same

PRACTICE ROUND 4

fat

rich

wide

fast

true



It's time to practice vocabulary about describing things and people!

- 1. Watch the video and practice the words listed below.
- 2. Find opportunities in your day to practice these words and phrases. Set aside time to practice each day.
- 3. Once you've mastered this vocabulary list, record yourself practicing the words on the next page. Go back and watch the video and see if you can understand the vorae you've signed. Write these down and check your answers!

snobbish	friendly	independent
dependent	inkocent	guilty
confident	ner vous / anxious	normal
odd/strange	soft hearted	tough
pea brained	genius	outgoing
shy	lazy	hard worker

DIRECTIONS:

Record yourself (or have someone record you) signing the following words. Watch the recording again and write down the sequences on a separate piece of paper.

Were you able to produce and understand all of the words? If so, pat yourself on the back! If not, there's lots of time to continue to practice!

PRACTICE ROUND 1

PRACTICE ROUND

RACTICE ROUND 3

soft hearted

snobbish

pea brained

genius

shy

confident

dependent

innoce

odd / strange

outgoing

normal

independent

PRACTICE ROUND 4

nervous / anxious

tough

lazy

PRACT SE ROUND 5

guill

hard worker

friendly



Learn and practice numbers every day and you'll be an ASL math whiz in no time!

- 1. Practice using numbers over the next few days. Cross off the number once you've got it down.
- 2. Find opportunities in your day to practice numbers you see –practice describing the different ages of people.
- 3. Once you've mastered these numbers, record yourself using the number sequences on the next page. Go back and watch the video and see if you can understand the numbers you've signed. Write these down and check your answers!

1 year old	2 years old	3 years old	4 years old
5 years old	6 years old	7 years old	8 years old
9 years old	10 lears of	11 years old	12 years old
13 years old	14 years old	15 years old	16 years old
17 years old	18 years old	19 years old	20 years old
33 years old	44 years old	66 years old	45 years old
35 years old	16 months old	4 months old	8 months old



DIRECTIONS:

Record yourself (or have someone record you) signing the following ages. Watch the recording again and write down the sequences on a separate piece of paper.

Were you able to produce and understand all of them? If so, pat yourself on the back! If not, there's lots of time to continue to practice!

PR/	\CT	ICE	RO	UN	D 1
			110	• • •	

PRACTICE ROUND

RACTICE ROUND 3

1 year old 6 years old 33 years old 7 years old 45 years old 2 years old 8 years old 3 years old 26 years old 9 years 4 years old 14 years old 10 years old 5 years old 22 years old

1 month old

4 months old

7 months old

16 months old

It's time to practice your receptive skills and see how much you can understand!

DIRECTIONS:

- 1. Watch each video with audio and captions turned off.
- 2. See how much of Dr. Byron's sentences you can understand. Watch the video as many times as necessary.
- 3. Check your answers by watching the video a final time with the audio and/or captions turned on.



RECEPTIVE PRACTICE 4

It's time to practice your fingerspelling using the topic of Disney movies!

- 1. Watch each video and write down the word Dr. Byron is spelling.
- 2. After you've watched all of the videos, review the answers in the course.
- 3. For additional practice, use this list to spell the words yourself in a mirror or by recording yourself.



- 2. ___ ___
- 3. ___ ___
- 4. _____
- 5.
- 7. ___ __ __
- 8. ___ ___
- 9. ___ ___ ___
- 10. ___ __ __ __ __



in this next activity, you'll practice fingerspelling words.

DIRECTIONS:

- 1. Use the words below to practice fingerspelling over the next few days. Your goal is to fingerspell each word with one complete, smooth movement. Cross off each word once you've got it down.
- 2. Once you've completed this list, find opportunities throughout the day to fingerspell other words. The titles of TV shows, street names, family names, etc.

cardiologist dermatologist orthopedr psychiatrist pediatrician neurologist ophthalmologist plogist adocrinologist pharmacist

