Level 2A Elevating your Signing Skills WORKBOOK

More than 80 activities to boost your ASL skills



Copyright © 2023 Sign Language 101, LLC

All rights reserved. No portion of this book may be reproduced in any form without written permission from the publisher or author, except as permitted by U.S. copyright law.

First Edition September 2023

Published by Sign Language 101, LLC PO Box 40778 Austin, TX 78707 www.signlanguage101.com

INSIDE THIS WORKBOOK

LESSON 3

SCHOOL

School Vocabulary (Part 1)	28
School Vocabulary (Part 2)	30
School Vocabulary (Part 3)	32
School Vocabulary (Part 4)	34
School Vocabulary (Part 5)	36
Numbers	38
Receptive Practice	40
Fingerspelling	41

LESSON 1

TRAVEL

Travel Vocabulary (Part 1) Travel Vocabulary (Part 2) Travel Vocabulary (Part 3) Numbers Receptive Practice Fingerspelling

.0

2

4

6

8

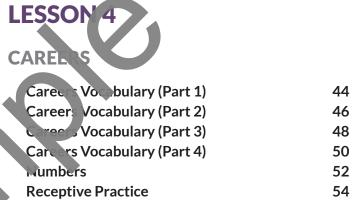
20

1

LESSON 2

CITIES & STATES

Cities Vocabulary (Part 1)	14
Cities Vocabulary (Part 2)	16
States Vocabulary (Part 3)	18
States Vocabulary (Part 4)	20
Numbers	22
Receptive Practice	24
Fingerspelling	25



Receptive Practice 5	94
Fingerspelling 5	55

LESSON 5

FEELINGS

Feelings Vocabulary (Part 1)	58
Feelings Vocabulary (Part 2)	60
Numbers	62
Receptive Practice	65
Fingerspelling	66





Travel



THIS LESSON INCLUDES:

- Travel vocabulary
- Number lesson

•••••

- Receptive practice
- Fingerspelling practice

1.2 LESSON - TRAVEL VOCABULARY PART 1

ACTIVITY

It's time to practice vocabulary about travel!

- 1. Watch the video and practice the words listed below.
- 2. Find opportunities in your day to practice these words and phrases. Set aside time to practice each day.
- 3. Once you've mastered this vocabulary list, record yourself practicing the words on the next page. Go back and watch the video and see if you can understand the words you've signed. Write these down and check your answers!

travel	trip	outside
south	eas	west
north	nontain	ocean
beach	island	desert
hills	drive	highway
road	train	subway
bus	airplane	





1.2 LESSON - TRAVEL VOCABULARY PART 1 (CONTINUED)



DIRECTIONS:

Record yourself (or have someone record you) signing the following words. Watch the recording again and write down the sequences on a separate piece of paper.

Were you able to produce and understand all of the words? If so, pat yourself on the back! If not, there's lots of time to continue to practice!





1.2 LESSON - TRAVEL VOCABULARY PART 2

ACTIVITY

It's time to practice vocabulary about travel!

- 1. Watch the video and practice the words listed below.
- 2. Find opportunities in your day to practice these words and phrases. Set aside time to practice each day.
- 3. Once you've mastered this vocabulary list, record yourself practicing the words on the next page. Go back and watch the video and see if you can understand the words you've signed. Write these down and check your answers!

walk	take-off lan	ding
motel	bicy city	/
country	sta far	m
river	lake val	ley
forest	building loc	al
tourist	ticket wo	rld
Earth		



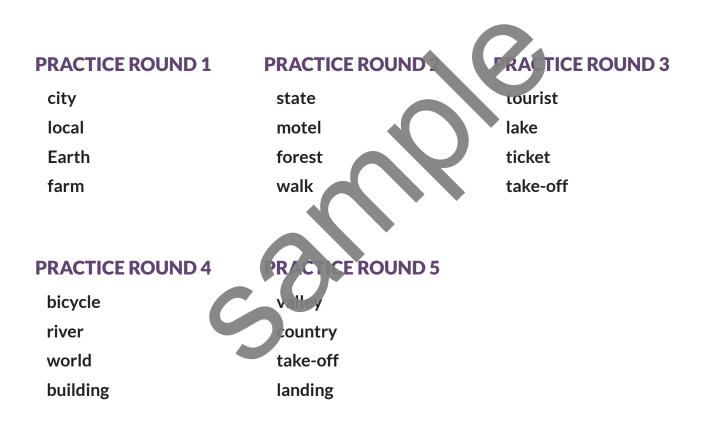
1.2 LESSON - TRAVEL VOCABULARY PART 2 (CONTINUED)

ACTIVITY

DIRECTIONS:

Record yourself (or have someone record you) signing the following words. Watch the recording again and write down the sequences on a separate piece of paper.

Were you able to produce and understand all of the words? If so, pat yourself on the back! If not, there's lots of time to continue to practice!





1.2 LESSON - TRAVEL VOCABULARY PART 3

ACTIVITY

It's time to practice vocabulary about travel!

- 1. Watch the video and practice the words listed below.
- 2. Find opportunities in your day to practice these words and phrases. Set aside time to practice each day.
- 3. Once you've mastered this vocabulary list, record yourself practicing the words on the next page. Go back and watch the video and see if you can understand the words you've signed. Write these down and check your answers!

Europe	North America	Canada
Central America	South America	Asia
Australia	Mi, dle East	depart / leave
arrive	explore	luggage / bags
cruise	camping	boat
traffic	bridge	people



1.2 LESSON - TRAVEL VOCABULARY PART 3 (CONTINUED)



DIRECTIONS:

Record yourself (or have someone record you) signing the following words. Watch the recording again and write down the sequences on a separate piece of paper.

Were you able to produce and understand all of the words? If so, pat yourself on the back! If not, there's lots of time to continue to practice!






1.3 LESSON – NUMBER LESSON

ACTIVITY

• • • • • • • •

Learn and practice numbers every day and you'll be an ASL math whiz in no time!

- 1. Practice using numbers over the next few days. Cross off the number once you've got it down.
- 2. Find opportunities in your day to practice numbers you see house address numbers, prices of items at the store, phone numbers you see, etc.
- 3. Once you've mastered these numbers, record yourself using the number sequences on the next page. Go back and watch the video and see if you can understaria the numbers you've signed. Write these down and check your answers!





1.3 LESSON - NUMBER LESSON (CONTINUED)

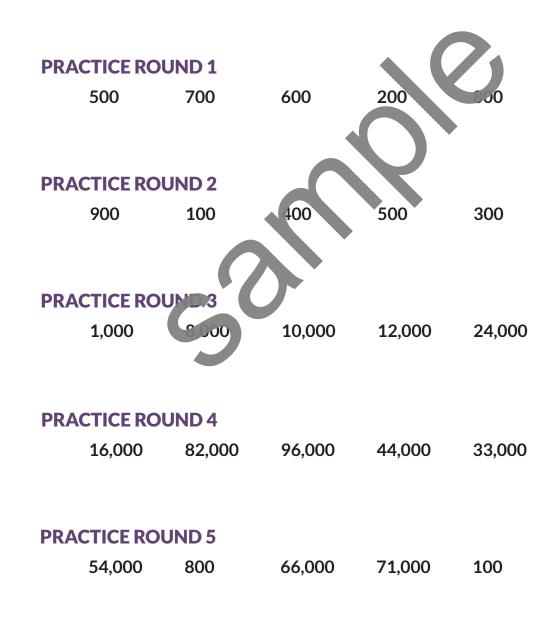
ACTIVITY

•••••

DIRECTIONS:

Record yourself (or have someone record you) signing the following numbers slowly. Watch the recording again and write down the numbers you see.

Were you able to produce and understand all of the numbers? If so, pat yourself on the back! If not, there's lots of time to continue to practice!





1.6 LESSON - RECEPTIVE PRACTICE

ACTIVITY

It's time to practice your receptive skills and see how much you can understand!

DIRECTIONS:

- 1. Watch each video with audio and captions turned off.
- 2. See how much of Dr. Byron's sentences you can understand. Watch the video as many times as necessary.
- 3. Check your answers by watching the video a final time with the audio and/or captions turned on.



RECEPTIVE PRACTICE 4




1.7 LESSON - FINGERSPELLING PRACTICE

ACTIVITY

It's time to practice your fingerspelling using the topic of automobile brands!

- 1. Watch each video and write down the word Dr. Byron is spelling.
- 2. After you've watched all of the videos, review the answers in the course.
- 3. For additional practice, use this list to spell the words yourself in a mirror or by recording yourself.





1.7 LESSON - FINGERSPELLING PRACTICE

ACTIVITY

in this next activity, you'll practice fingerspelling words.

- 1. Use the words below to practice fingerspelling over the next few days. Your goal is to fingerspell each word with one complete, smooth movement. Cross off each word once you've got it down.
- 2. Once you've completed this list, find opportunities throughout the day to fingerspell other words. The titles of TV shows, street names, family names, etc.



